

H2NEW: <u>Hydrogen (H2) from Next-generation</u> <u>Electrolyzers of Water LTE Task 9: Liquid alkaline</u>

<u>Meital Shviro</u>, Bryan Pivovar, Alex Badgett, Colby Smith, **NREL**; Alexey Serov, **ORNL**; Xiong Peng, Rangachary (Mukund) Mukundan, Jason Keonhag Lee, Eric Lees, Grace Lau, Mike Tucker, Adam Z. Weber **LBNL**; Debbie Myers, Rajesh Ahluwalia, S. Kazmouz, J-K Peng and X. Wang, **ANL**; Sandip Maurya, Daniel Leonard, Yu Seung Kim, **LANL**;

WBS 12.1.0.519

Date: June 6, 2023

DOE Hydrogen Program

2022 Annual Merit Review and Peer Evaluation Meeting











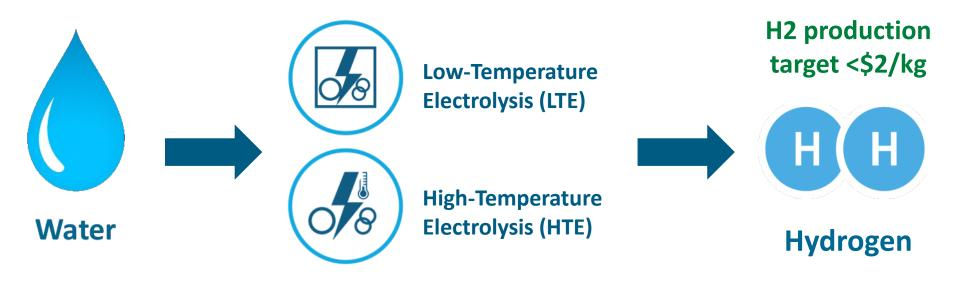


Project ID # P196h

Project Goals



<u>Goal</u>: H2NEW will address components, materials integration, and manufacturing R&D to enable manufacturable electrolyzers that meet required cost, durability, and performance targets, simultaneously, in order to enable \$2/kg hydrogen.



H2NEW has a clear target of establishing and utilizing experimental, analytical, and modeling tools needed to provide the scientific understanding of electrolysis cell performance, cost, and durability tradeoffs of electrolysis systems under predicted future operating modes

Relevance: Liquid Alkaline Water Electrolysis Experts Meeting

• Virtual Workshop January 26-27, 2022

- Build a detailed picture of the status and challenges of commercially-available LA water electrolyzers and opportunities for developing next-generation LA electrolyzer technology
- Prioritize R&D opportunities to overcome current limitations and challenges
- Help shape HFTO's strategy for LA electrolyzer research and development
- Significant H2NEW engagement/leadership on organizing/executing Experts Meeting
- Full report and presentations available on line (<u>https://www.energy.gov/eere/fuelcells/advanced-liquid-alkaline-electrolysis-experts-meeting</u>)
- Provides basis of much of H2NEW workscope and approach

Round 1					
Session Title	Moderator	Scribe			
Fundamental Degradation Mechanisms	Rangachary Mukundan, LANL	Elliot Padgett, NREL			
Characterization & Diagnostic Needs	Debbie Myers, ANL	Haoran Yu, ORNL			
Performance Targets & Status	James Vickers, HFTO	Tobias Schuler, NREL			
Manufacturing	Alexey Serov, ORNL	McKenzie Hubert & Colin Gore, HFTO			
Cell Integration	Plamen Atanassov, UC Irvine	Julie Fornaciari, LBL			

Round 2					
Session Title	Moderator	Scribe			
Technoeconomic & System Analysis	Mark Ruth, NREL	Anne Marie Esposito, HFTO			
Separator Materials	Marcelo Carmo, Nel Hydrogen, US	Sandipkumar Maurya, LANL			
Catalysts & Dimensionally Stable Anodes	Shaun Alia, NREL	Ahmed Farghaly, ANL			
Porous Transport Layers	Guido Bender, NREL	Jason Keonhag Lee, LBL			
Stack & System	Eric Miller, HFTO	Andrew Tricker, LBL			





- Mature Technology?
 - Yes, but ...
 - Designed for 24/7 steady-state operation
 - Dynamic operation challenges significant (needed for low-cost electrons/energy systems integration)
 - Power density low (turndown capability limited)
 - Degradation not understood, particularly under dynamic operation
- Research needs
 - Explore optimized operating strategies, quantify durability impacts
 - Maximum/minimum operating conditions (turndown capability limit key concern for economics)
 - Impact/ability to tolerate start-up/shut-down
 - Achieve higher operating current density (lower cell resistance, engineered separator)
 - Reduce minimum turndown (gas crossover reduction, engineered separator)
 - Improve efficiency (improved catalysis, engineered separator)
 - Improve durability (mitigation strategies)
 - Increased pressure operation (cell operating strategy, engineered separator)
 - Systems and Techno-economic Analysis (system design, operating strategy, hydrogen levelized costs)

Overview : H2NEW LTE Task 1: Durability and AST Development



Timeline and Budget

- Start date (launch): January 1, 2023
- Awarded through September 30, 2025
- FY23 DOE funding: ~\$5M

Barriers/Targets

- Performance, Durability, Cost: Developing affordable, reliable, and efficient electrolyzers
- \$2/kg green hydrogen production





Technical Targets for Liquid Alkaline Electrolyzer Stacks and Systems

CHARACTERISTIC	UNITS	2022 STATUS ^C	2026 TARGETS	ULTIMATE TARGETS
Stack				
Performance		0.5 A/cm ² @ 1.9 V/cell	1.0 A/cm ² @ 1.8 V/cell	2.0 A/cm ² @ 1.7 V/cell
Electrical Efficiency ^d	kWh/kg H ₂ (% LHV)	51 (65%)	48 (69%)	45 (74%)
Average Degradation Rate ^e	mV/kh (%/1,000 h)	3.2 (0.17)	2.3 (0.13)	2.1 (0.13)
Lifetime ^f	Operation h	60,000	80,000	80,000
Capital Cost ^g	\$/kW	250	100	50
System				
Energy Efficiency	kWh/kg H ₂ (% LHV)	55 (61%)	52 (64%)	48 (70%)
Uninstalled Capital Cost ^g	\$/kW	500	250	150
H ₂ Production Cost ^h	\$/kg H ₂	>2	2.00	1.00

• Task 9 focuses on performance, components engineering, degradation and develop appropriate stack cost, performance, and durability targets.

https://www.energy.gov/eere/fuelcells/technical-targets-liquid-alkaline-electrolysis

Approach: Task 9 Work Breakdown



Task 9a: Degradation

- i. Understanding and mitigation degradation
- ii. Ex situ studies of components and interfaces
- iii. AST developments
 - Determine key stressors
 - Development and validation of AST protocols

Task 9b: MEA Performance

- i. Benchmarking, Validation
 - testing capability in liquid alkaline 7M ambient pressure,
 - Baseline study using state of the art components Standardized testing protocol
- ii. Cell Performance
 - Model impact, develop understanding of structure and function, aid in design of new structures
- iii. Cell level modeling

Task 9c: Scale-up-Integration Challenges

- i. MEA fabrication, interface engineering
 - Different techniques for catalyst coating
 - Characterization of cell components
- ii. Component engineering
 - Modification of Zirfon
 - Zirfon alternatives
- iii. Systems/Technoeconomic analysis
 - System design, operating strategy, and performance tradeoffs
 - Identifying key differences in performance and cost between PEM and LAWE

Approach: Advanced Liquid Alkaline Electrolysis



Durability .

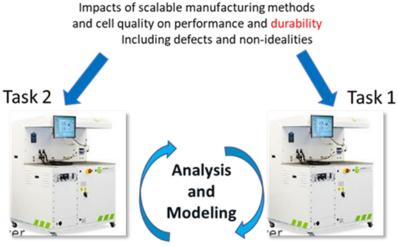
- Establish fundamental degradation mechanisms
- Develop accelerated stress tests
- Determine cost, performance, durability tradeoffs
- Develop mitigation
- Performance
 - Benchmark performance
 - Novel diagnostic development and application
 - Cell level models and loss characterization
- Scale-up •

•

- Transition to mass manufacturing
- Correlate processing with performance and durability
- Guide efforts with systems and _ technoeconomic analysis


Large Scale – Roll-to-Roll (R2R) Lab Scale – Ultrasonic Spray Scale Up



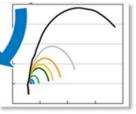


Task 3

Cell aging studies



Ex situ characterization



Operando characterization/diagnostics

Significant parallels to H2NEW approach for PEM

Accomplishments and Progress: Challenges and important considerations in liquid alkaline

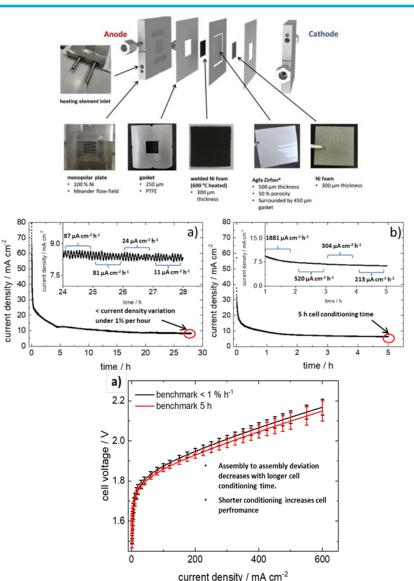


- Previous work identified the difficulties associated with the benchmarking of liquid alkaline single cells.
- Cell conditioning needs to be established prior to performance \succ testing being performed
 - Conditioning at 1.7 V for at least 20h (A conditioning method \geq with a current density variation of less than 1% per hour)

- Low reproducibility (Large deviation between tests) \geq
- sufficient conditioning time and procedure is

needed

Direct comparison of results between different facilities



C. Karacan...M. Shviro et al., international journal of hydrogen energy 47 (2022) 4294

current

Accomplishments and Progress: Baseline state-of-the-art commercial liquid alkaline components

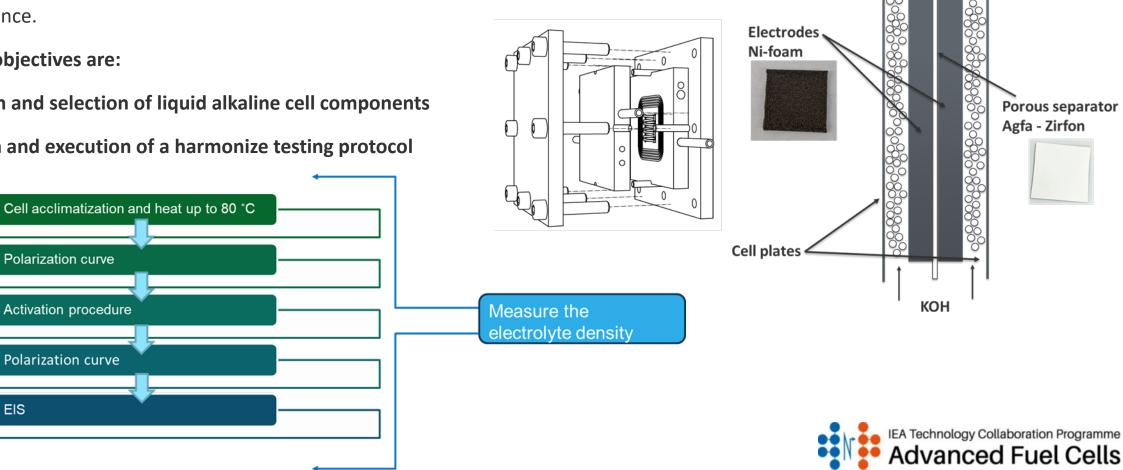


"Zero-gap" Cell

Developing testing protocol and cell for straightforward evaluation of state-of-the-art materials and components to validate them through accurate comparison of performance.

The specific objectives are:

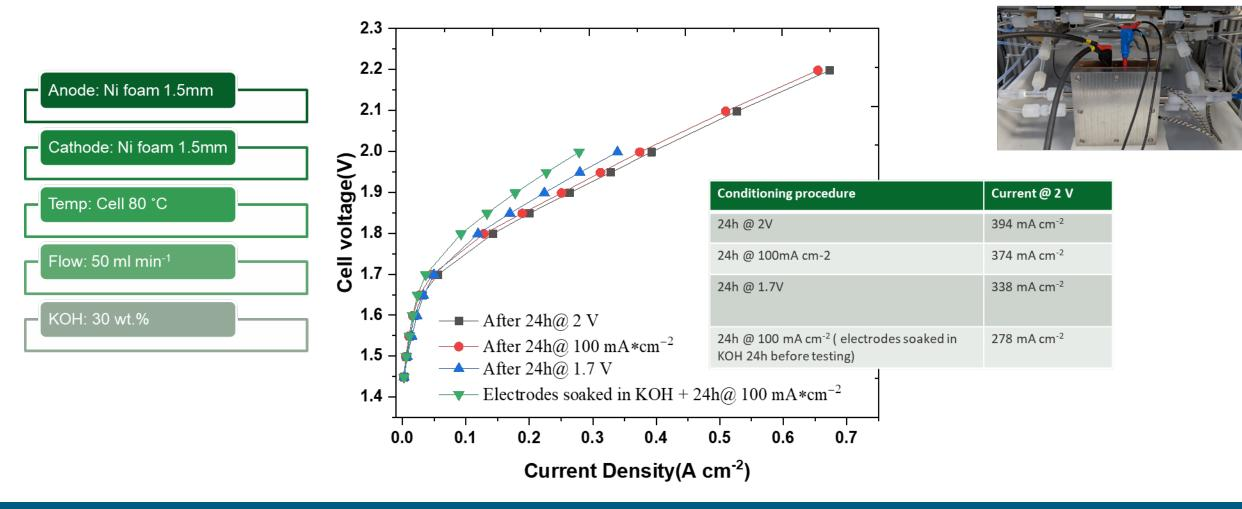
- Evaluation and selection of liquid alkaline cell components \geq
- Definition and execution of a harmonize testing protocol



Accomplishments and Progress: Preliminary study of the Activation Procedure



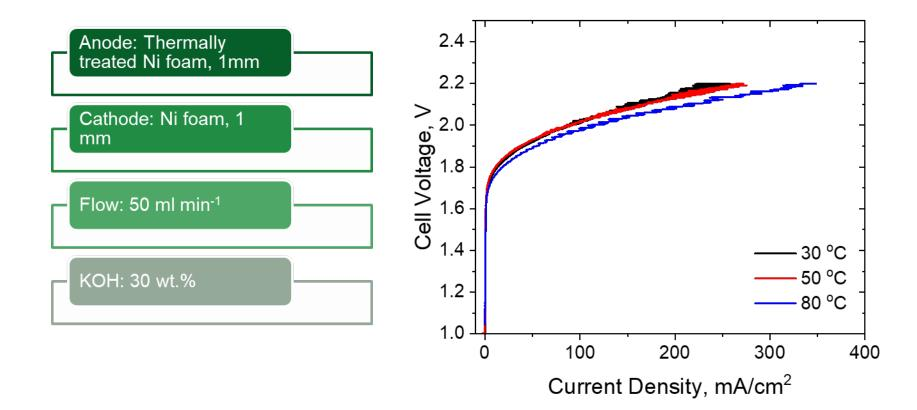
- It is of utmost importance that a stable cell condition is established prior to performance testing.
- > The effects of the conditioning process are essential to understanding the electrodes, separator, and cell performance.



Accomplishments and Progress: Preliminary study of Temperature effect

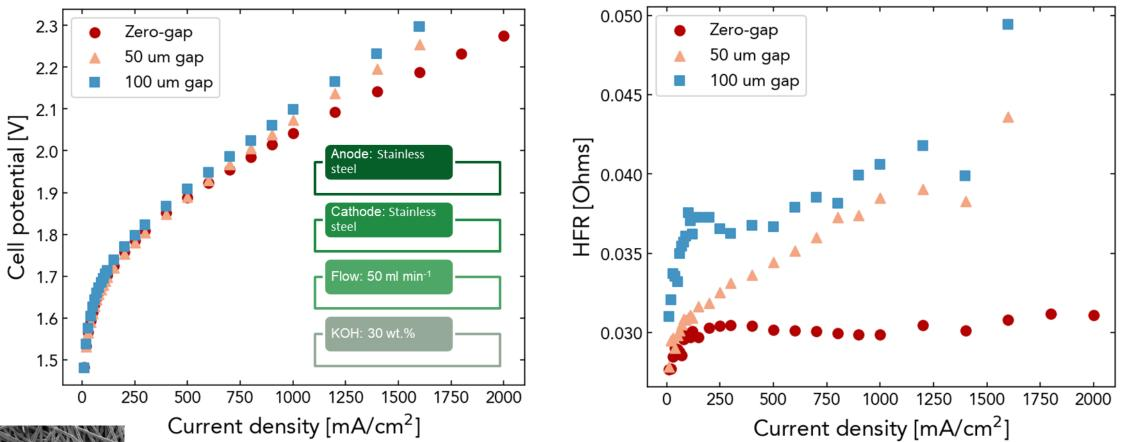



- optimal operating temperature for alkaline electrolysis depends on various factors such as the electrode material, the electrolyte concentration, and the system design.
- > Cell efficiency increase at 80 C due to lower viscosity, higher conductivity of the electrolyte and high kinetics.



Accomplishments and Progress: Investigating Zero-gap and Finite-gap impact on the performance








- Finite-gap underperform even with very small gap due to increased HFR especially at high currents
- HFR increases as currents: more gas bubbles get trapped between the gap, leading to bubble-induced ohmic loss
- Regulating bubble transport pathway will be a potential method to improve finite-gap performance

Stainless steel (SS) electrode

Accomplishments and Progress: *Ex-situ* Components study-Effects of Thermal Treatment on Nickel Surface



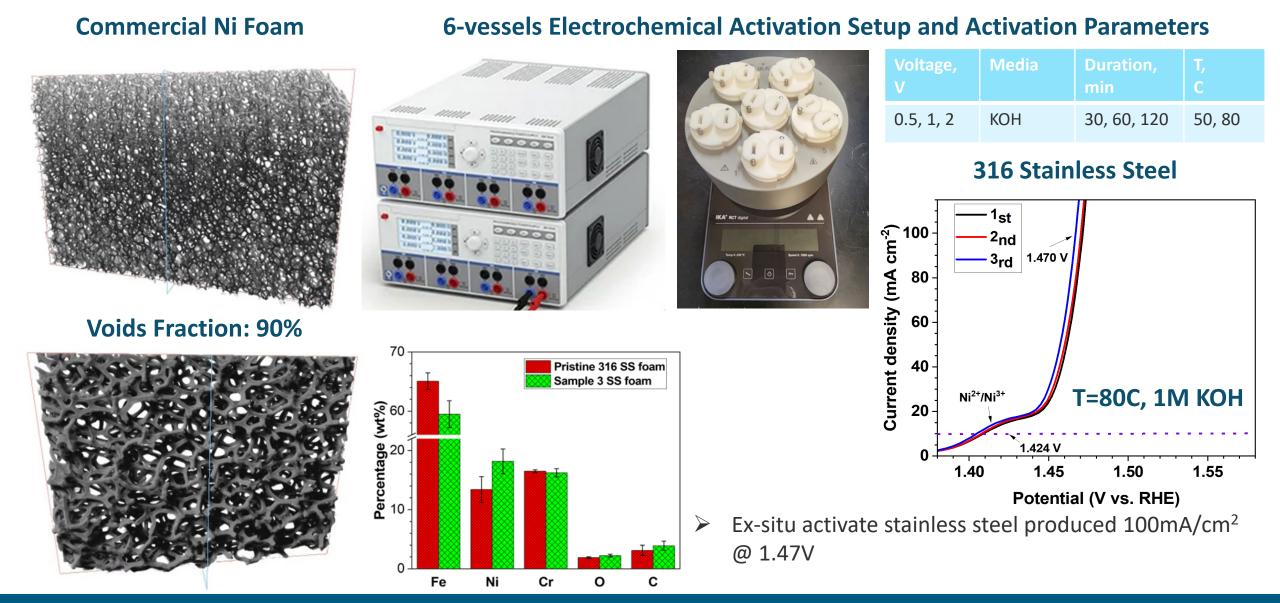


5-8% Weight gain observed

Anode annealing at 600 °C (24 h), results into a rough catalyst surface of NiO. Irrespective of Nickel foam source

Accomplishments and Progress: High Throughput *Ex-situ* Activation of Ni and Steel Electrodes

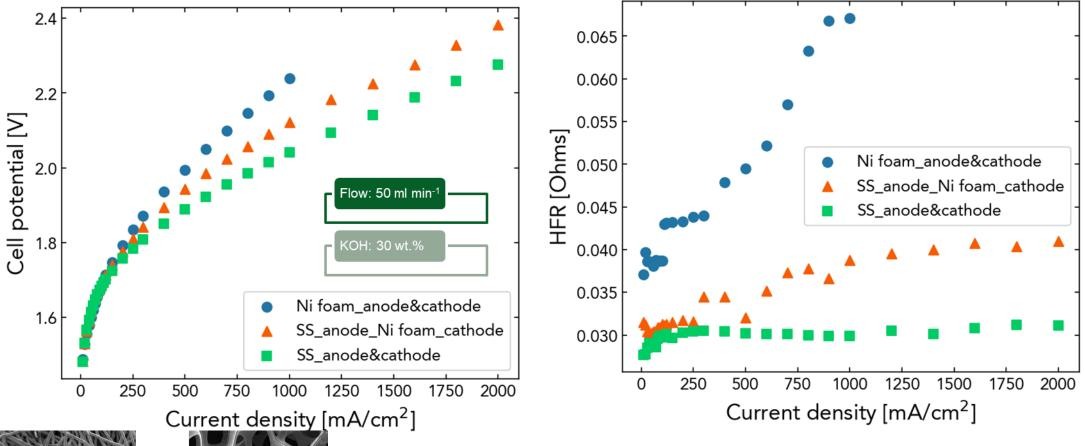





H2NEW: Hydrogen from Next-generation Electrolyzers of Water Micro-CT images provided by Dr. Angela Criswell; Rigaku Americas Corporation, TX, USA

Accomplishments and Progress: Investigated how various electrodes can improve the cell performance







- - Stainless steel electrodes enhances LAWE performance for both anode and cathode
 - Electrode porosity can impact HFR by impacting bubble behavior
 - Electrode engineering is an efficient pathway for achieving advanced LAWEs

Stainless steel (SS) electrode (left) and Ni foam (right)

Accomplishments and Progress: Cell Modeling



500

400

600

600

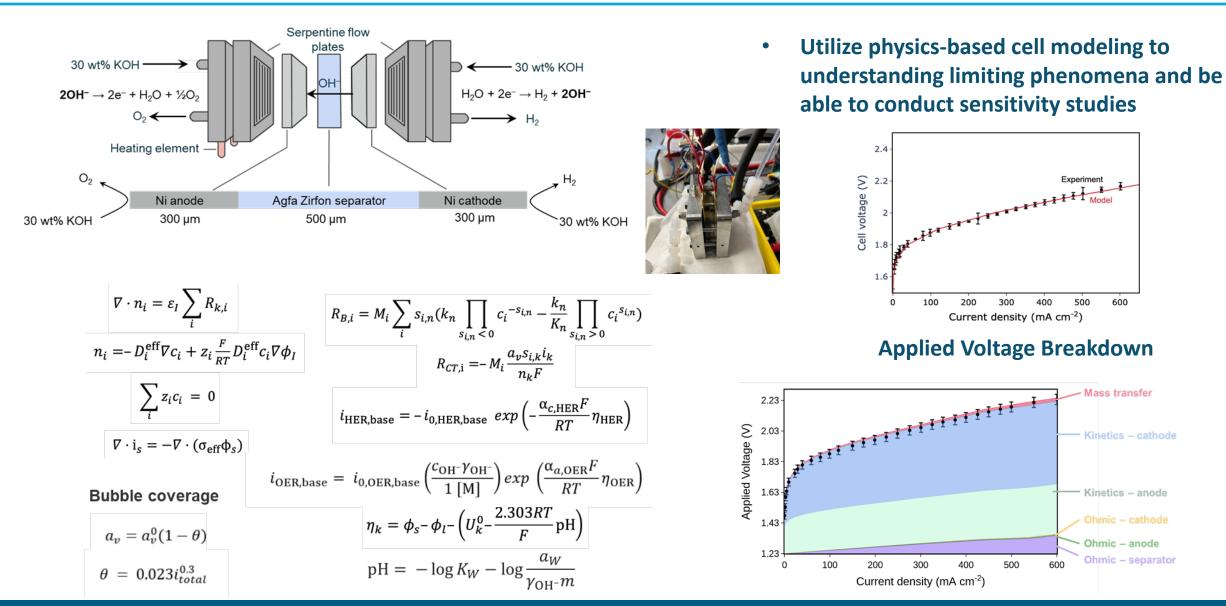
Mass transfer

Kinetics – cathode

Kinetics - anode

Ohmic – anode

Ohmic – separator

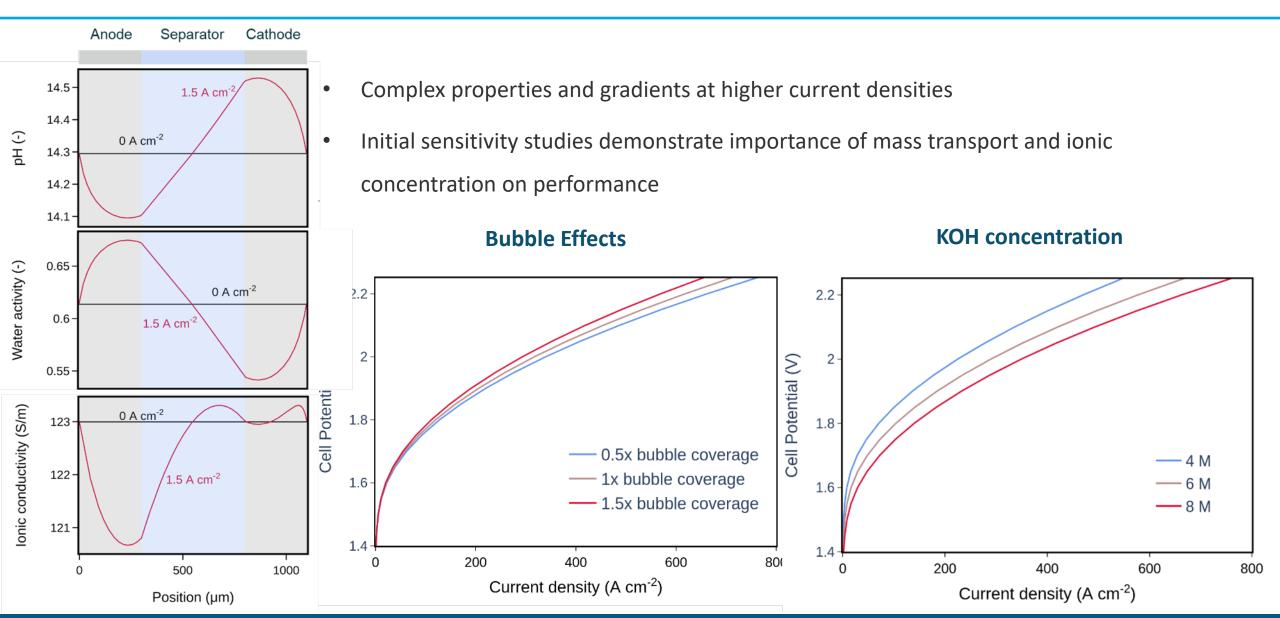


H2NEW: Hydrogen from Next-generation Electrolyzers of Water

Karacan et al., 2022 Int. J. Hydrog. Energy, 47, 7, 4294-4303

Accomplishments and Progress: Cell Modeling

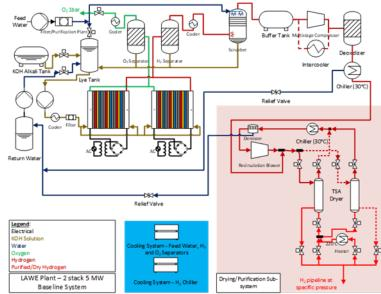




Accomplishments and Progress: Reference Liquid Alkaline Water Electrolysis (LAWE) System

U.S. DEPARTMENT OF ENERGY

- Develop reference system
 configurations for performance,
 durability and cost studies
- Develop quantitative understanding of mechanisms that determine system dynamic response to load changes, turndown, efficiency at rated power and partial loads, and durability.



Distributed LAWE System

- 1. Electrolyzer Stack
- MEA

Separator: ZrO₂ Diaphragm (Zirfon) OER Anode Catalyst: Raney Ni (Ni-Al) HER Cathode Catalyst: Mo-doped Raney Ni (Ni-Al-Mo) Electrode Substrate: Ni-coated Expanded SS Sheet

- Anode O₂ PTL: Sintered Porous Ni
- Cathode H₂ PTL: Sintered Porous Ni
- Bipolar Plates: Ni Coated SS
- Current Collectors: Ni Coated Expanded SS
- End Plates: SS

2. Electrical BOP System

- Transformer
- Rectifier

3. Feed Water System

Water Reservoir

Water Purification Plant

KOH Recirculation Pump

5. Gas Treatment System

Anode H2-Water Separator

Feed Pumps

4. KOH System

KOH Cooler

- H₂ Compression Unit
 - Deoxidizer

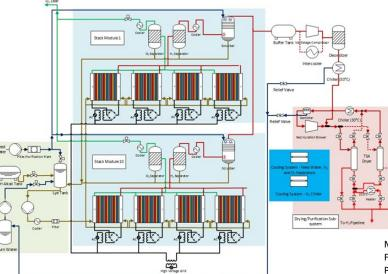
■ H₂ Buffer

- Condenser
- H₂ TSA Dryer
- 7. Cooling Water System

6. H₂ Purification System

- Compression Chiller
- Dry Cooler

- H2 Cooler
- H2 Scrubber
- Cathode O2-Water Separator
- O2 Cooler

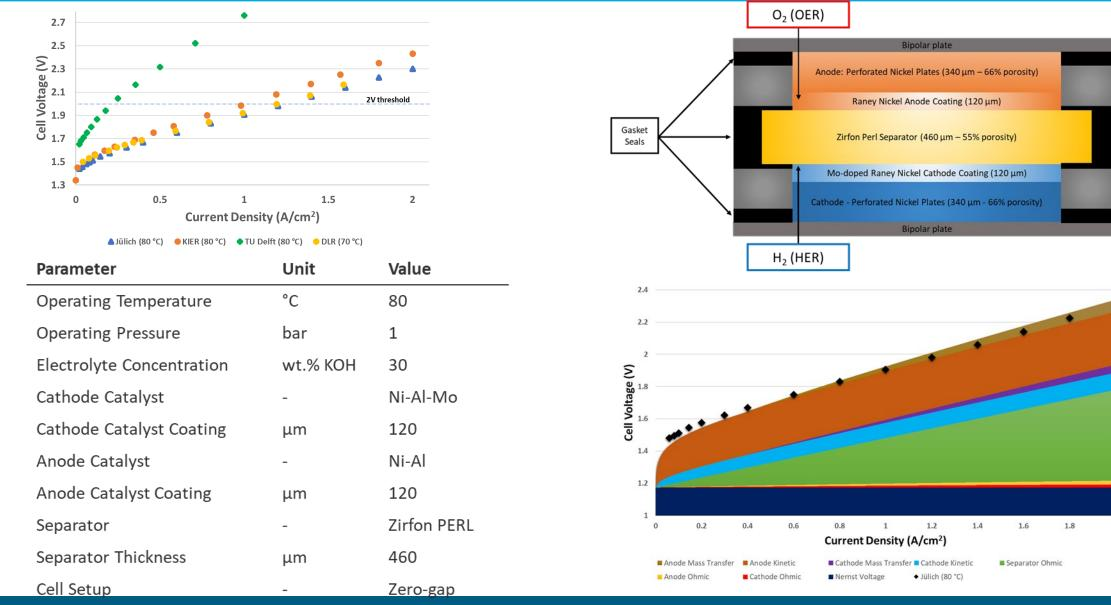


- Centralized LAWE System
- 1. Stack Modules
 - 1.1 4 X 2.5 MW stacks
 - 1.2 Electrical BOP Subsystem
 - 1.3 KOH Subsystem
 - 1.4 Gas Treatment Subsystem
- 2. High Voltage Transformer
- 3. Feed Water System
- 4. H₂ Purification System
- 5. Cooling Water System

M Holst, S Aschbrenner, T Smolinka, C Voglstätter, G Grimm, COST FORECAST FOR LOW TEMPERATURE ELECTROLYSIS – TECHNOLOGY DRIVEN BOTTOM-UP PROGNOSIS FOR PEM AND ALKALINE WATER ELECTROLYSIS SYSTEMS, Fraunhofer Institute for Solar Energy Systems ISE, Oct 2021

Accomplishments and Progress: 1-D Distributed Kinetics Cell Model

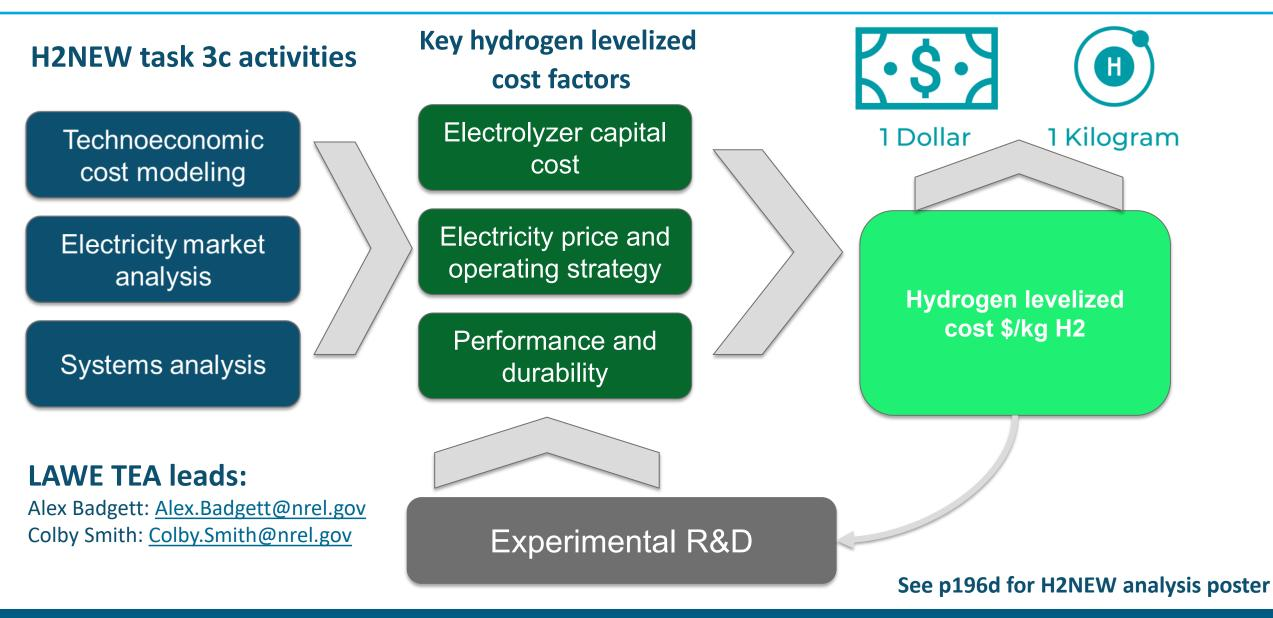




H2NEW: Hydrogen from Next-generation Electrolyzers of Water

Approach: Expanding PEM focused technoeconomic and systems analysis capabilities to alkaline electrolyzers





Proposed Future Work



- > Improve fundamental understanding of degradation mechanisms of electrodes separator materials and supporting electrolyte:
 - Effect of dynamic operation and temperature on Gas cross over
 - Short term durability study
 - > Develop methods to track and quantify electrode morphology changes and evaluate separator integrity
 - Effects of Start/Stop cycles or other stressors
- Propose specific ASTs protocol to study components degradation:
 - > Dynamic operation, High current density operation, and Start-up and Shut-down
- Develop standardized testing protocol (together with the IEA)
- Improved separators : Modification of Zirfon and Zirfon alternatives
 - > Explore inclusion of GRCs in alkaline separators
- Investigate Ni-based anode structures; fabricate various porous structures
 - Prepare Ni anode structures with graded porosity, low-tortuosity pores, and various pore sizes using modified tape-casting processing and inert-atmosphere sintering

Proposed Future Work




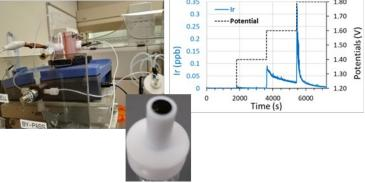
- > Investigate the durability of stainless-steel based electrodes by potential-cycling or constant current hold
- > Investigate Ni-based anode structures; fabricate various porous structures and deliver to cell testing task
- Prepare Ni anode structures with graded porosity, low-tortuosity pores, and various pore sizes using modified tape-casting processing and inert-atmosphere sintering
 - > Develop control over pore size, pore shape, total porosity, and surface area/roughness
 - Parametric studies to determine impact of electrode structure on performance
 - > Deliver samples to other sub-tasks for ablation, etching, catalyst deposition, etc
- > Tailoring the catalyst layer micro-domain by laser ablation and anodization
- Evaluate the micro-domain morphological impact on catalyst-layer/bubble interfacial behavior and potential impact on liquid alkaline water electrolyzer performance

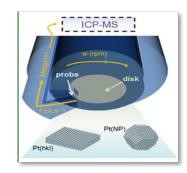
Proposed Future Work



- Understanding and Mitigating Electrocatalyst Degradation
 - On-line ICP-MS of catalyst dissolution products as a function of potential and potential profile coupled with *in situ* X-ray absorption spectroscopy as input to component and cell degradation models
 - Ex situ or on-line HPLC coupled with conductivity measurement to study of impact of KOH concentration, dissolved H₂ and O₂ gases, impurities derived from another cell and system components on separator material degradation and conductivity
- Understanding Component Degradation
 - Determine *in situ* the degradation rates and reaction products from organic and inorganic electrolyzer components by using a direct injection triple-quad (QqQ) mass spectrometer and ICP-MS
 - Explore the influence of electrode potential and in the presence of trace impurities on performance and material degradation processes
 - Understanding anode catalyst oxidation state and structure using *In situ* and *Ex situ* Surface Raman Spectroscopy







Proposed Future Work: Literature review and operating strategies



- Identify literature values for economic parameters for current (traditional) and future (zero-gap) LAWE
 - Data sources: operational plants, technoeconomic analysis, journals
 - Key variables: capital and operating costs, voltage, current, efficiency, part-load capacity, degradation rates, lifetime, replacement costs
- (Goal) Given an hourly electricity price dataset, calculate the operating profile which will minimize average electricity price while meeting a minimum capacity factor
- (Goal) From the operating profile, calculate the yearly degradation rate. This allows for calculating the replacement profile of the stack to input into H2A-Lite
- Identify pathways and tradeoffs that enable low-cost hydrogen production
 - Increasing durability (overall degradation and stack replacement timelines. Higher replacement frequency yields better efficiency but increases costs)
 - Economic and operational tradeoffs between PEM and LAWE